

# LAKE COUNTY 2024 GENERAL ELECTION TRAINING MANUAL

# WELCOME POLL WORKERS

# The Pledge of Allegiance

"I pledge allegiance to the Flag of the United States of America and to the Republic for which it stands, one nation under God, indivisible, with liberty and justice for all."

#### **Lake County Board of Elections & Registration**

Michelle R. Fajman

LeAnn J. Angerman

Jerry Schmitt

Genevieve Gasparovic

Joel Rodriguez

Ruthann Hoagland

Andre Manzo

James Oliver

Director

**Assistant Director** 

**Election Administrator** 

**Assistant Election Administrator** 

Registration Administrator

Assistant Registration Administrator

Chief Mechanic

**Assistant Chief Mechanic** 

#### <u>Board Members</u>

Kevin C. Smith

Michael Brown

Robert Tribble

John P. Reed

Michael Mellon



# Mandatory

# \*\*INSPECTORS\*\* PLEASE CALL ALL OF THE WORKERS AND INVITE THEM TO SET UP YOUR POLL LOCATION ON MONDAY.

This isn't about needing help. This is about a bipartisan process.

# **ELECTION SUPPLIES**

This Black Bag Contains ELECTION Supplies.

PLEASE VERIFY THE CONTENTS OF THIS BAG PRIOR TO ELECTION MORNING.

CONTACT ELECTION BOARD AT 219-755-3795 IF BAG IS MISSING OR HAS INCORRECT SUPPLIES.

VOTING MACHINE TECHNICIAN NUMBERS ARE LISTED IN THE BLACK BAG (BEFORE ELECTION DAY CALL 219-755-3845)

FOR ALL OTHER CONCERNS CONTACT 219-755-3795

MUST Post Sample Ballots, Voters' Rights and Voting Instructions

Post Vote Here Signs, Stretch Rope from the Entrance to voting room, 50ft full length

Set up the Jet Pack/Mi-fi/Hotspot/Cradle-point,
Printer and then Poll Pad (keep cell phones away)

Make sure to have at least 1-2 feet of space Between each unit

Turn on Poll Pad, Do a Test Print and Verify Zero Count

Make Sure there is a Clear Path to all Voting Machines

#### **MEALS**

- Make sure you make arrangements for food during the day.
  - Bring a lunch
  - Have someone bring your lunch to the door
  - Order takeout or a pizza

(Try to meet the delivery person at the door, they can't come in without credentials.)

# LAKE COUNTY, INDIANA PRESENTS

# INFINITY MICROVOTE YOTING SYSTEM





# MICROVOTE SUPPLIES WHAT TO LOOK FOR

VOTING MACHINE(S)
MICROVOTE – INFINITY
MICROVOTE- VVPAT
PRECINCT BAG

**VOTING MACHINE PRINTER** 

POLL PAD PRINTER

POWER CORD FOR ALL PRINTERS

VOTING MACHINE PRINTER CABLE (Silver, Already Attached)

Two Stylus and an Extra Roll of Paper for Each Printer DOUBLE TALK BOX & HEADPHONES

\*PRECINCT ENVELOPE (Large WHITE Envelope)

**START CARDS (Green)** 

**VOTE CARDS (Blue)** 

TALLY CARDS(Red) (inside the Tally Envelope)

Note! Combined/Split precincts will have an encoder with charging Cable (See Encoder Manual in the Precinct Bag).



# ON MONDAY START VOTING MACHINE SYSTEM Only if Bipartisan team is Present

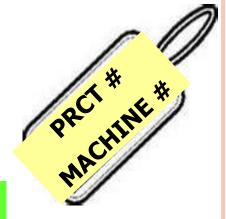
CHECK LUGGAGE TAG - Break Seal

SET UP MACHINE

CHECK BALLOT

PRINT ZERO TAPE

NOTE: If a Bipartisan team is not present, you can put new seals on voting machine, check luggage tag and set machine on legs then STOP. The rest will have to be done on Election Day morning.



- Stand booth on side and pull legs out of their clips
- 2. Rotate/Twist each leg to the right until it is locked in place
- 3. With assistance, stand booth up onto legs
- 4. Once booth is stable, open the lid





Twist leg to the right, until it can no longer turn, to lock into place



- 5. Feed power cord through starburst in the booth and plug into POWER STRIP or another electrical OUTLET This will power on the VVPAT and voting machine.
- If the voting machine did not power use the power switch on the top right of the voting machine.
- If needed you can engage the stand on the bottom of the voting machine for a better viewing angle.








- 8. Remove the curtain rods clipped at the top of the booth lid
- Insert each curtain into the orange brackets by pressing them into the bracket firmly.

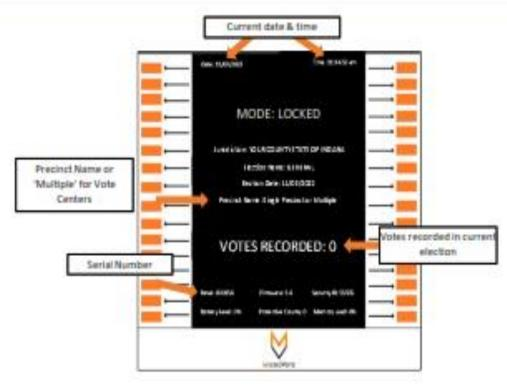
# MICROVOTE VOTING SYSTEM ONLY IF BIPARTISAN TEAM IS PRESENT

- BREAK SEAL ON CASE, TURN ON THE POWER
- THE SWITCH IS LOCATED ON THE BACK OF THE VOTING PANEL ON THE RIGHT HAND SIDE



- 10. Press the red CAST VOTE button with no card inserted to verify the screen says the following:
  - MODE: LOCKED
  - VOTES RECORDED: 0
  - Date and Time are correct.
  - Precinct Name: If you are a vote center or consolidated precinct your precinct name will say Multiple.





# \*WHEN THE SCREEN GOES BLANK\*

INSERT THE

GREEN START CARD

IN THE SLOT UNTIL

IT STOPS AND THE

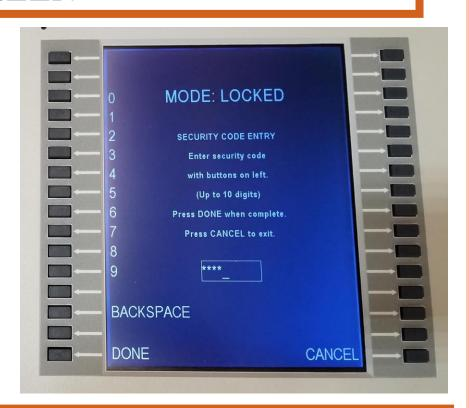
SCREEN COMES ON

THAT SIGNALS THE CARD IS INSERTED ALL THE WAY IN THE SLOT.



# FOLLOW THE DIRECTIONS DISPLAYED ON THE SCREEN

YOU WILL BE ASKED TO ENTER A PASSWORD LISTED ON INSPECTOR ENVELOPE TO ACTIVATE THE VOTING PANEL. USE THE GRAY BUTTONS TO THE LEFT OF THE NUMBERS.




# ENTER THE SECURITY PASSWORD, THEN PRESS THE GRAY BUTTON TO THE LEFT OF THE WORD "DONE"

Passwords are in the inspector envelope in the inspector kit

- 11. Locate the INSPECTOR Envelope, remove the green Start Card
- 12. Insert the green Start Card into the voting machine
- Enter poll worker code press DONE.
- 14. Connect the Seiko zero-proof printer to the port in the booth
- 15. Turn the printer on, be sure the green light is on









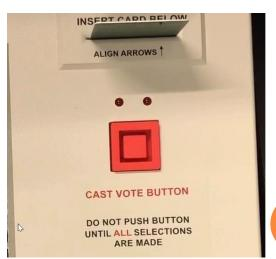
- 16. Select PRINT ZERO PROOF, on the voting machine
- 17. Verify a header prints on the VVPAT, press the button next to Yes, that it printed correctly
- Select PRINT.
  - The zero-proof tape will start printing on the Seiko printer
  - Verify the tape has printed & no votes are on the tape.
- Press the button next to YES, that it printed correctly
  - Have the appropriate poll workers sign the zero-proof tape and remove Seiko printer from the port

### CHECK BALLOT AND TEST PRINT

- YOU WILL SEE SEVERAL CHOICES CHECK BUTTONS, CHECK DISPLAY, SHOW BALLOT, PRINT ZERO PROOF, LIGHTEN DISPLAY, AND DARKEN DISPLAY
- PRESS THE SHOW BALLOT BUTTON
  AND COMPARE THEM TO THE SAMPLE
  BALLOTS IN THE BLACK ROLLER BAG
- WHEN AT THE LAST PAGE OF EACH BALLOT, PRESS THE RED CAST VOTE BUTTON TO RETURN TO THE MENU

WHEN THESE STEPS ARE COMPLETED REMOVE THE GREEN CARD AND TURN OFF MACHINE AND RESEAL MACHINE WITH SEALS PROVIDED





# TUESDAY ELECTION DAY OPENING THE POLLS


- 1. Arrive at polling location between 5:00 and 5:30 AM. Don't replace any workers until at least 6:10AM.
- 2. Swear in all Poll Workers if you've not already done so.
- 3. Check Ballot if not done on Monday, print Zero Proof Tape and place in white envelope #1 and start Election.
- 4. Set up Jet Pack/Hot Spot/Cradle Point, Poll Pad Printer and then Poll Pad.
- 5. Complete steps 1-4 in the <u>BRIGHT YELLOW</u> Inspector Book.
- 6. Put up 50 Foot rope with "Chute Starts Here" sign.
- 7. If you received ADA equipment at your polling place, be sure to install.
- 8. Announce opening of polls at 6:00 AM.
- 9. Write down how many voters were in line when you OPENED/12:30PM/CLOSED.

  (FORM # PRE-1(Inspector Oath Book, STEP 6)




#### MICROVOTE VOTING SYSTEM

- BREAK SEAL
   AND TURN ON
   THE POWER
- THE SWITCH IS LOCATED ON THE BACK OF THE VOTING PANEL ON THE RIGHT HAND SIDE



- 10. Press the red CAST VOTE button with no card inserted to verify the screen says the following:
  - MODE: LOCKED
  - VOTES RECORDED: 0
  - Date and Time are correct.
  - Precinct Name: If you are a vote center or consolidated precinct your precinct name will say Multiple.





# \*WHEN THE SCREEN GOES BLANK\*

INSERT THE

GREEN START CARD

IN THE SLOT UNTIL

IT STOPS AND THE


SCREEN COMES ON

THAT SIGNALS THE CARD IS INSERTED ALL THE WAY IN THE SLOT.



# FOLLOW THE DIRECTIONS DISPLAYED ON THE SCREEN

YOU WILL BE ASKED TO ENTER A PASSWORD LISTED ON INSPECTOR ENVELOPE TO ACTIVATE THE VOTING PANEL. USE THE GRAY BUTTONS TO THE LEFT OF THE NUMBERS.




# ENTER THE SECURITY PASSWORD, THEN PRESS THE GRAY BUTTON TO THE LEFT OF THE WORD "DONE"

Passwords are in the inspector envelope in the inspector kit

- 11. Locate the Infinity Envelope, remove the green Start Card
- 12. Insert the green Start Card into the voting machine
- Enter poll worker code \_\_\_\_\_\_, press DONE.
- 14. Connect the Seiko zero-proof printer to the port in the booth
- 15. Turn the printer on, be sure the green light is on










- 17. Verify a header prints on the VVPAT, press the button next to Yes, that it printed correctly
- Select PRINT.
  - The zero-proof tape will start printing on the Seiko printer
  - Verify the tape has printed & no votes are on the tape.
- Press the button next to YES, that it printed correctly
  - Have the appropriate poll workers sign the zero-proof tape and remove Seiko printer from the port

# NOW YOU ARE READY TO START THE ELECTION

- YOU WILL SEE SEVERAL CHOICES -BUTTON CHECK, DISPLAY CHECK, ZERO PROOF, LIGHTEN DISPLAY, DARKEN DISPLAY, AND START ELECTION.
- YOU MUST PRINT A ZERO PROOF.
  LEAVE GREEN START CARD IN,
  THEN PRESS THE START ELECTION
  BUTTON. MACHINE WILL NOT
  START ELECTION UNLESS YOU
  PRINT A ZERO PROOF TAPE FIRST.
  YOU WILL BE INSTRUCTED TO
  PRESS THE BUTTON NEXT TO
  "START".

WHEN INSTRUCTED BY THE PANEL, REMOVE THE GREEN CARD AND YOU ARE READY FOR VOTING.



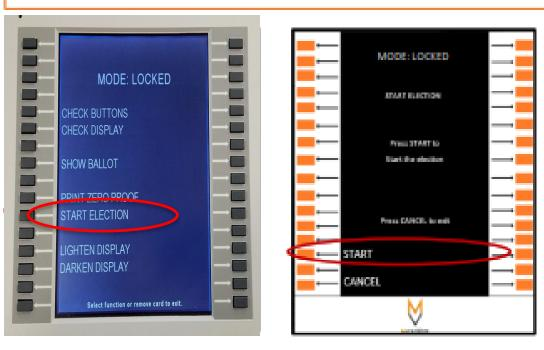


#### Start the Election:

- Press the button next to START ELECTION
- Press START
- Remove the green Start Card
- 23. With no card inserted, press the red CAST VOTE button

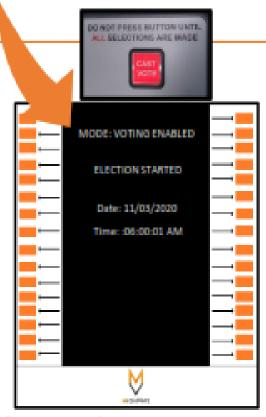
24. The screen should display MODE: VOTING ENABLED. This ensures you have

successfully started the voting machine.



<sup>\*</sup>Repeat previous steps to start each machine.

<sup>\*</sup>After the last machine is started, place the start card back into the Infinity envelope

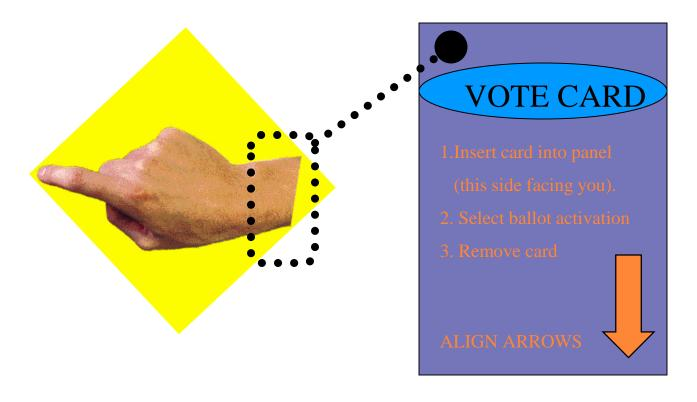


 REPEAT THIS PROCESS ON ALL THE VOTING PANELS AT YOUR PRECINCT

- THE SCREEN WILL SHOW
- "MODE: VOTING ENABLED"
- RETURN THE GREEN START CARD TO WHITE ENVELOPE #1

# ALL JUDGES WILL NEED A BLUE VOTE CARD

#### ATTACHED TO A WRIST COIL




KEEP COIL ON WRIST AT ALL TIMES,

NEVER ALLOW VOTER TO HANDLE THE VOTE CARD

## MACHINE OPERATION BALLOT ACTIVATION

- ALIGN ARROWS
   INSERT THE BLUE VOTE CARD INTO THE VOTING PANEL
- WHEN THE BALLOT APPEARS ON THE SCREEN, REMOVE THE VOTE CARD.
- ALLOW THE VOTER
   TO ENTER THE
   BOOTH



#### CAST VOTE

- \*A VOTER MUST MAKE AT LEAST ONE SELECTION AND VIEW ALL PAGES.
- \*AFTER ALL SELECTIONS HAVE BEEN MADE, PRESS THE BUTTON TO CONFIRM VOTE. THE TWO LIGHTS ABOVE THE RED CAST VOTE BUTTON WILL COME ON.
- \*THE VOTER WILL PUSH THE CAST VOTE BUTTON TO RECORD THEIR VOTE.
- \*AFTER THE VOTER PUSHES THE CAST VOTE BUTTON.
  THE VOTER WILL HEAR A BEEP.
- \* "THANK YOU" WILL BE DISPLAYED ON THE SCREEN. INDICATING THE VOTE HAS BEEN RECORDED.

## INTRODUCING THE POLL PAD, HOTSPOT/JETPACK, AND PRINTER



# Lake County Board of Elections

Lake County, IN
Michelle R. Fajman, Director

Do not un-seal Poll Pad envelope until Tuesday Morning. Both Parties must be present.

#### TURNING ON THE HOTSPOT/JETPACK

#### Hotspot/Mifi

- Connect the Hotspot/Mifi to a power source and hold the Power button (typically
  on the top edge of the device) for approximately 5-8 seconds until you see the
  device activate.
- 2. Reposition the location of the Hotspot/Mifi to maximize your connectivity level. Check the number of bars on the home screen to determine signal strength.





#### TURNING ON THE HOTSPOT/JET PACK

#### SETTING UP THE VERIZON JETPACK HOTSPOT



Connected Device Counter

When connected, the Hotspot display will look a lot like a cell phone display. Make sure the hotspot has a good signal. If not, try moving it to a different location in the room, perhaps near a window. The hotspot will work reliably within 80' +/- of the Poll Pads.

Signal Strength

Tap the **Power Button** to "wake up" the Hotspot screen if you need to confirm connectivity during the day.

#### TURNING ON THE HOTSPOT/JET PACK

#### Cradlepoint

1. Screw the 2 or more rabbit ears into the Cradlepoint and connect it to a power source



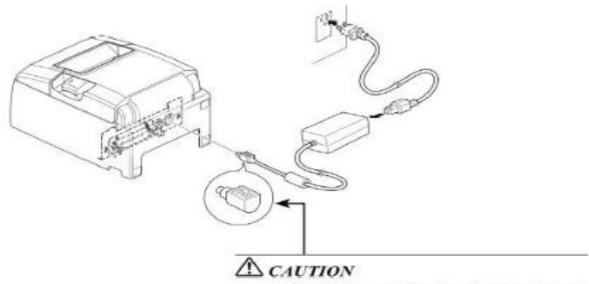
IF YOU ARE HAVING CONNECTIVITY ISSUES WITH YOUR POLL PADS,

CONTACT THE COUNTY OFFICE FOR GUIDANCE

# PRINTER SETUP

#### Election Day Printer Setup

- Step 1 Position the Printer and Poll Pad on the table.
- Step 2 Connect the Printer power cord.
  - (1) Connect the AC adapter to the power cord.
  - (2) Connect the AC adapter to the connector on the printer.
  - (3) Insert the power cable plug into an AC outlet.



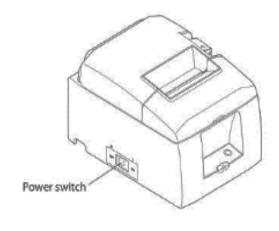
When disconnecting the cuble, take hold of the cuble connector to pull it out. Releasing the lock makes it easy to disconnect the connector.

Pulling the cable excessively could cause domage to the connector.

# PRINTER SETUP

Step 3 - Turn Printer ON (switch on left side of printer).

The power lamp on the front control panel will light Green and the Printer and Poll Pad will connect to each other automatically.



# CHANGING PAPER ON THE PRINTER

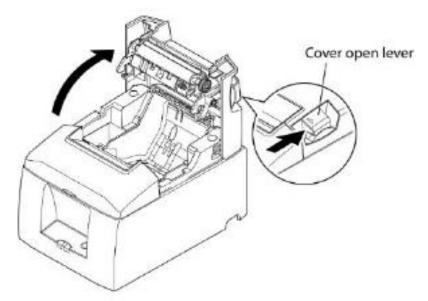
### Changing Paper in the Poll Pad Printer

The Printer will be distributed with a full roll paper at the start of the day and will process approximately 1,000 voters. The printer is designed for "drop in" paper loading. To change the

paper:

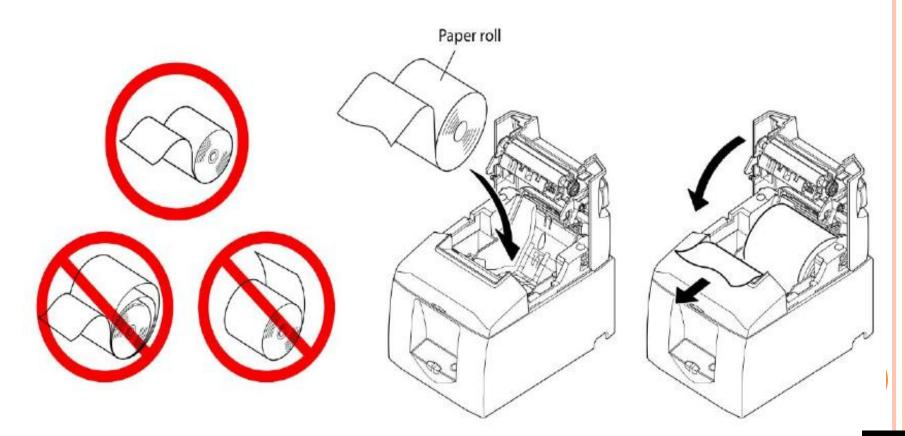
Step 1 - Push the cover access lever on the top of the printer backwards in the direction of the arrow and lift the printer top upwards.

Remove and discard the remaining paper & plastic spindle.



# CHANGING PAPER ON THE PRINTER

**Step 2** - Release the leading edge of the new paper roll and place in the printer. The paper should feed under the roll and then up towards the top of the printer. Pull the leading edge of the paper towards you and close the cover.



### POLL PAD SETUP

### UNPACKING THE IPAD



- 1. IPAD
- 2. IPAD STAND
- 3. ID TRAY
- 4. 2 STYLUS PEN
- 5. PLUGS AND WIRE

### POLL PAD SETUP

# TURN ON THE IPAD

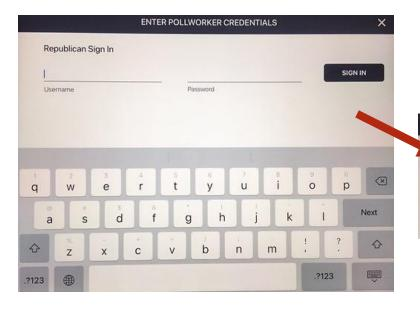
PRESS THE HOME KEY TO UNLOCK





POLLWORKER LOGIN:
USER NAME
AND PASSWORD WILL BE
INCLUDED IN THE INSPECTOR
KIT IN THE ENVELOPE WITH
POLL WORKERS NAMES

### POLL PAD SETUP USER NAME AND PASSWORD










### POLL PAD **VERIFY YOUR CHECK-IN COUNT** IS AT ZERO



Precinct Records: 354393

Checkins:

Countywide Records: 354393

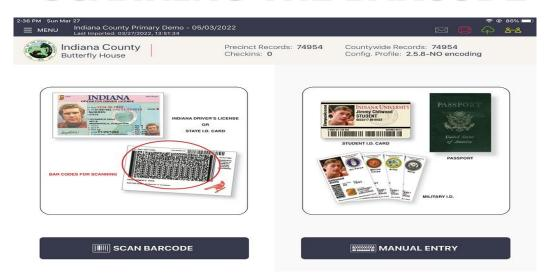
Config. Profile: General - Encoding

### LAKE COUNTY

Training Election – "Election Year" "Day of Election" "Precinct Location"

**GET STARTED** 

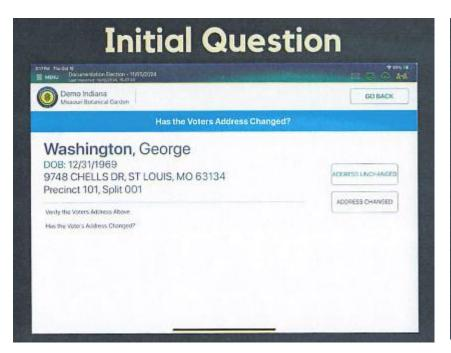
## POLL PAD SCANNING THE BARCODE

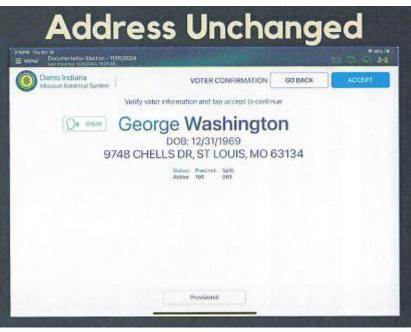


### (Actually look at the ID to ensure it meets the 4 voting criteria)

- 1. The voter's ID displays the voter's photo.
- 2. The voter's name on the ID must conform to the name on the voter registration record.
- 3. With one exception, the voter's ID must contain an expiration date and either still be current or have expired sometime after the date of the most recent General Election (November 8, 2022):
  - Military or veteran IDs with expiration date meet this requirement
  - The following IDs need NOT contain an expiration date, as long as they comply
    with the other requirements: IDs issued by the U.S. Department of Defense, the
    U.S. Department of Veterans Affairs (or Veterans Administration) a branch of
    the uniformed services, the Merchant Marines or the Indiana National Guard, or
    a Native American Indian tribe or band recognized by the U.S. government.
- 4. The voter's ID must be issued by the State of Indiana or the U.S. government.

# POLL PAD SCANNING THE BARCODE





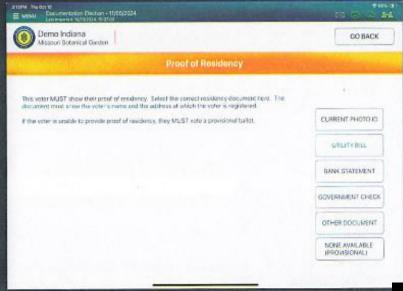
- 1. Ask the voter if the address on the Poll Pad is correct. If so, choose "ADDRESS UNCHANGED" to move forward to the Voter Confirmation page.
  - a. <u>IF the voter has moved or changed their name, choose "ADDRESS CHANGED."</u> The Poll Pad will then notify you the voter will need to complete the VRG 4/12 form and a VRG-11 form to update their information after the election. Choose "Continue" on this page to advance to the Voter Confirmation page.

# AFFIRMATION OF RESIDENCY

Displays as a flag on the voter's record called "Affirmation of Residency Required"

Displays after Voter Address
Affirmation(V.A.A.) workflow and Proof of
Residency for Proof of Residency voters

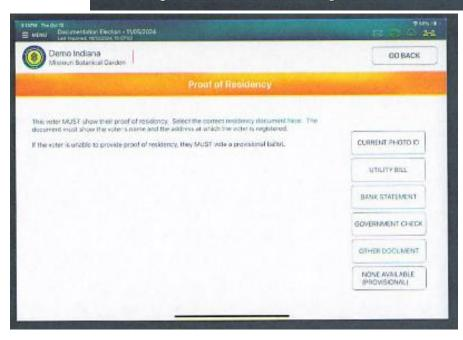


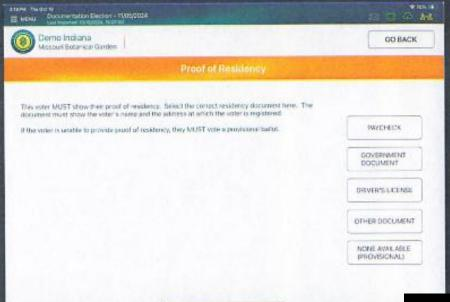


### PROOF OF RESIDENCY

Used for voters who are marked to provide additional proof of residence before voting

- Voter must provide proof from prescribed list
- Only required for voters marked with this status
- If no proof is available, voter may vote provisionally





1. The Voter will then Sign the Poll-Pad and affirm his or her selection to the prior page is correct. The Voter will then select "Done Signing."



2. Turn the Poll Pad back to you (the Clerk) and compare the voter signature from the Poll Pad with the one on file then select "Submit" to complete processing of the voter.

	nna County F	POLL WORKER CONFIRMATION START OVER SUBMIT
		CONFIRM THE VOTER'S INFORMATION
Jason A Ja	cobs	for a for
Precinct: 101 Split: 001 Status: Active	DOB: 06/19/1983	Signature on File
Ballot Style: 101	001 DEM	Signature on Election Day

1. You will receive confirmation that the voter has been processed, and a voter slip will generate from the Bluetooth Printer. Give this slip to the Poll Judge, who will accompany the voter to the voting booth.

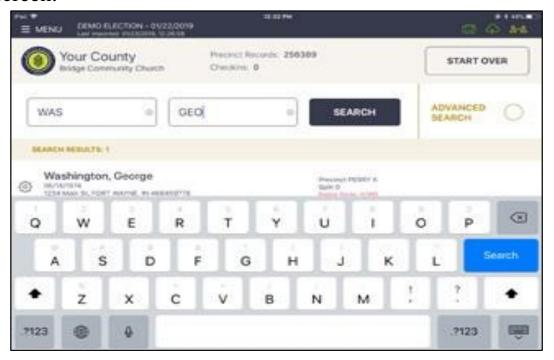


### POLL PAD

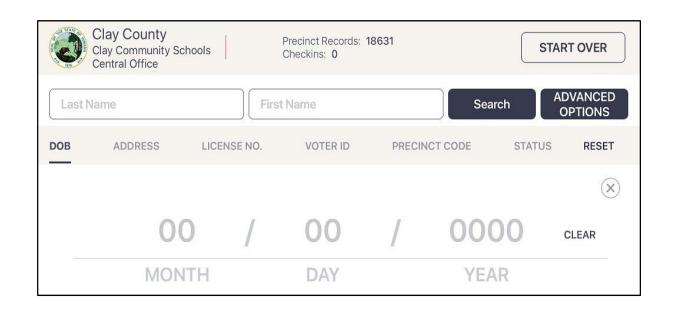
### **MANUAL SEARCH**

For voters with a Passport or Military ID (or the license does not scan) you can perform a Manual Search by selecting that button from the Main Screen.

You may enter a few letters of the voter's last name, then a few letters of the first name, then press "Search" to bring up all matching options. You can then scroll the screen upwards to find the voter match. Tap on the voter's name to advance to the Address Confirmation screen.



On the Manual Search screen, you may also select "Advanced Options" and choose to enter other information, such as Date Of Birth to further narrow down the options to find the correct voter.



### IF YOU CANNOT LOCATE A VOTER ON THE POLL PAD, CONTACT YOUR COUNTY OFFICE FOR GUIDANCE.

When a voter is found, please follow pages 52 to 56.

# VALID IDs FOR VOTING PURPOSES IN INDIANA















These ID'S ARE VALID for voting purposes in Indiana.

#### PHOTO ID MUST MEET 4 CRITERIA TO BE ACCEPTABLE FOR VOTING PURPOSES. IT MUST:

- Display the voter's photo
- 2. Display the voter's name, and the name must conform to the voter registration record
- Display an expiration date and either be current or have expired sometime after the date of the last General Election 11/8/2022
- 4. Be issued by the State of Indiana or the U.S. government

Office of the Indiana Secretary of State

www.in.gov/sos

### THESE IDS ARE NOT VALID FOR VOTING PURPOSES IN INDIANA











NO

These ID'S ARE NOT VALID for voting purposes in Indiana

A photo ID must meet 4 criteria to be acceptable for voting purposes. It must:

- Display the voter's photo
- Display the voter's name, and the name must conform to the voter registration record
- Display an explration date and either be current or have expired sometime after the last General Election 11/8/2022
- ве issued by the State of Indiana or the U.S. government

Office of the Indiana Secretary of State

www.in.gov/sos

### Photo ID Law

### What are the requirements under the Photo ID Law?

- Voter's photo must be displayed on the ID 1.
- Voter's name on the ID must conform to the name on the poll book
- 3. Expiration date (current or expired after the date of the last General Election; expiration dates of INDEF also work) 11/8/2022
- issued by the State of Indiana or the US 4. government

Poll worker should NOT be checking for address

### Photo ID "Conform" Example

- ✓ The voter's name on the Photo ID must conform to the name on the voter registration record
- People commonly use nicknames, middle names, and initials as a substitute for their given first name
- Robert John Crew . Bob John Crew
  - Robert J. Crew
- Bob J. Crew
- Robert Crew
- Bob Crew
- R. John Crew
- John Crew
- R. J. Crew
- J. Crew.

Conform does NOT mean it needs to match identically

### THE HELP AMERICA VOTE ACT

# Is a Federal Law requiring each polling place to be accessible to elderly voters and voters with disabilities.

- Polling places should have accessible parking and obstructions to entrances should be removed.
- 2. Poll workers should never assume a voter wants assistance.
- 3. Be aware that dogs assisting people with disabilities must be admitted into the polling place.

PEOPLE WITH DISABILITIES CAN BRING SOMEONE TO THE POLLS TO ASSIST THEM IN THE VOTING BOOTH, OR THEY MAY REQUEST THE BIPARTISAN JUDGES TO ASSIST THEM (FORM PRE-3)

INSTRUCTIONS: Complete PART A or PART B - NOT BOTH. Return completed form in PRE-15 envelope.

PAF			AFFIDAVIT OF PERSON D	ESIGNATED TO ASSIST A VOTER		
Α	INST	RUCTIONS:	This affidavit must be completed BEFORE	the voter enters the voting booth at the poils or to cast an absentee ballot.		
A			<ol><li>The person who has been designated by a voter's inability to read or write English) mu</li></ol>	voter to assist the voter in the voting booth because of a disability (or the st sign the affidavit.		
Α				's choice, other than the voter's employer, an officer of the voter's union,		
Α	or an agent of the voter's employer or union.					
Α	4. The precinct election board will keep this affidavit and return it with the other election supplies at the end of the day.					
Α	State	of Indiana,	County:			
A	I, the	undersigned, affir	m that to the best of my knowledge, the voter,	, whom I assist in voting:		
A				(Name of Voter)		
A			ability as defined in IC 3-5-2-50.2 (or is unable to assistance in voting at this election.	o read or write English); and		
	NOTE	E: This must be s	ubscribed and sworn to before a person authori	zed to administer oaths within Indiana, such as the precinct inspector.		
Α	Signat	ure of Person Assis	ting Voter	Printed Name of Person Assisting Voter		
Α				day of		
Α	Signat	ure of Person Admir	nistering Oath	Title		
PAF	RT A		IF THIS SECTION HAS BEEN F	ILLED OUT, DO NOT FILL OUT PART B.		
PAF	RTB		AFFIDAVIT OF THE TWO	D JUDGES ASSISTING A VOTER		
В						
В	INST	RUCTIONS:	<ol> <li>This affidavit must be completed and signer booth at the polls.</li> </ol>	d by the two (2) election judges BEFORE the voter enters the voting		
B B				g the voter's ballot if the voter does not wish to designate a person of the		
В			voter's choice to assist the voter.	g the voter's ballot if the voter does not wish to designate a person of the		
В			3. Only those voters who require assistance b	because of a disability (or the voter's inability to read or write English) may		
В			be assisted by the judges in the voting boot			
В			4. The precinct election board will keep this at	ffidavit and return it with the other election supplies at the end of the day.		
В	State	of Indiana.	County:			
В	Lithe	understaned affin		whom I neelet in unline		
В	I, the undersigned, affirm that to the best of my knowledge, the voter,, whom I assist in voting:  (Name of Voter)					
В	I. Is a voter with a disability as defined in IC 3-5-2-50.2 (or is unable to read or write English);     Has requested my assistance in voling at this election; and					
	3. Do	es not wish to de	signate a person to assist the voter in voting un	der IC 3-11-9-2.		
	NOTE	E: This must be s	ubscribed and sworn to before a person authori	zed to administer oaths within Indiana, such as the precinct inspector.		
В	Signat	ure of Judge		Printed Name of Judge		
В				Richard Name of Auto-		
	Signat	ture of Judge		Printed Name of Judge		
	Signat	ure of Judge		Printed Name of Judge		
В	Signat		bscribed and sworn to before me, this	day of		
	,					
В	,	Su		day of		

### PRECINCT POLL INSPECTORS THE INSPECTOR MANAGES THE POLLING PLACE

The inspector shall ask voters to provide photo ID.

Challenge voters and accept challenges.

The inspector picks up election supplies on the Saturday prior to election.

The inspector administers the oath to all poll workers (PRE-1,

**Bright Yellow** Precinct Oath Book)

The inspector announces the opening and closing of the polling place.

Accompanied by the judge of the opposite political party, the inspector returns all election supplies at the drop off site.

The Inspector makes sure the CERTIFICATE OF EXPENSE is filled out and signed by the Poll Workers.

# NO ONE IS ALLOWED IN POLLING PLACE WITHOUT CREDENTIALS



# WHO IS ALLOWED IN THE POLLING PLACE WITH CREDENTIALS

OUNTY OF LAKE	<b>Board of Election Co</b>	mmissioners
OUNT OF LAKE )	Date 11/	5/2024
	is hereby ap	pointed to serve as
Deputy Election Comm Voting Machine Mecha Member Absent Voter T	nic Courier / Co	unter
nd is to be admitted to an lection.	y polling place for the	ENERAL Assum
apport the Constitution of the Utate of Indiana, and that I wil	United States of America and the ll faithfully, honestly and impartilections, to the best of my skill at	Constitution of the ially discharge my
ubscribed and sworn to before	me thisday of	20
	***************************************	tary

# WHO IS ALLOWED IN THE POLLING PLACE?

- Voters casting ballots (and children under 18 with the voter). Precinct election officials (inspectors, judges, poll clerks). An individual authorized to assist a voter in voting. (Can not be a union rep, or the voter's employer or people with proper credentials.)
- o If the voter requests assistance, but does not designate someone to help them, both Judges must accompany the voter into the voting booth and assist the voter.
- A person providing assistance to a voter (including Judges), must complete the Affidavit of Voter Assistance (PRE-3), before entering the voting booth.

# PARTY WATCHERS, POLL BOOK HOLDERS, CHALLENGERS AND PEOPLE WITH MEDIA CREDENTIALS. DESCRIPTIONS DUTIES/RULES FOR EACH ARE FOUND IN THE 2024 INDIANA ELECTION DAY HANDBOOK

#### **Democrat Credentials**

DEMOCRAT POLL BOOK HOLDER'S CREDENTIAL I.C. 3-6-7

NAME AND ADDRESS OF POLL BOOK HOLDER PRECINCT NUMBER


DEMOCRAT PARTY CHALLENGER'S CREDENTIAL

AND AND ADDRESS OF PARTY CHALLENGER DRECINCT NUMBER

DEMOCRAT WATCHER'S CREDENTIAL I.C. 3-6-8

NAME AND ADDRESS OF WATCHER

PRECINCT NUMBER



(Colors may vary due to copying and scanning.)



### NEW 2024 POLLWORKER PAY SCALE

2024 POLLWORKER PAY SCALE					
POSITION	BASE PAY	TRAINING	Republican Judge Assist Inspector to Drop-Site	TOTAL	
INSPECTOR	210	30		240	
DEM JUDGE	145	30		175	
REP JUDGE	145	30	25	200	
CLERKS	145	30		175	

IF THE REPUBLICAN JUDGES RETURN
THE ELECTION SUPPLIES WITH THE INSPECTOR
AND SIGN THE RETURN SHEET, THEY WILL
RECEIVE AN ADDITIONAL \$25 IN PAY.

### STATEMENT OF EXPENSE

2 ASUR X	Soc. Sec.#	Phune	\$150.00*	PLEASE
Z Address	Soc Sec.#	Z > Code		СНЕСК
Acdress		Zp Code		
fame ¥	Soc Sec.	Phane	\$1(0.00*	HERE
Acdress		ZID Bode		IF YOU
Figure X PLEA	ASE PRINT A	LL INFO CI	EARTY	ATTENDED
Name X	UDING CITY	AND ZIP C	OD 50.00*	A TRAINING
Accliess NCL			,ODE	SESSION
Name X Address	Soc Sec #	Phone Phone Zip Code	S SA S	3L3310N
Name X	Sas. Sec #	- Phone	8 8	970
Address		Zip Cade	100	255
Otto ING P	LACE INFOR	MATING N	Total S50,00*	20
х	model Hamilton General	DEMOCRATICLERK		
INSPECTOR	OURNAME	HEDE E		
SIGNAY	이바꿈시산시티			

990012100 41196 | Salariea .......... \$ I have examined this claim and certify as follows: That it is in proper form, That it is duly eithenticated as required by law. Vendor No. That it is based upon contract statutory authority IN FAVOR OF That it is apparently correct incorrect (Print) (repedor's Name Address County Auditor **CHECKS WILL BE** Pct. No. **MAILED ON DECEMBER 12, 2024** On Account of Primary Election May 3, 2011 Board of County Commissioners Warrant No. lesued in payment Auditor HENDI CONTRACTOR

### STATEMENT OF EXPENSE

IF YOU DO NOT CORRECTLY FILL IN THE STATEMENT OF EXPENSE SHEET YOU WILL DELAY PAYMENT FOR ALL YOUR WORKERS.

DO NOT RELY ON THE INSPECTOR TO FILL OUT YOUR PAY INFORMATION. IT IS YOUR RESPONSIBILITY!

REMEMBER YOUR CHECKS ARE MAILED TO THE ADDRESS ON THE CLAIM.

FULL SS# REQUIRED NOT JUST LAST 4.

### Proof of Residency Additional Documentation

### Who is required to show additional documentation, beyond a photo ID?

- This requirement applies to voters who registered to vote by mail for the first time in Indiana
- If a voter is required to show additional documentation, this will be noted on the poll book

### Examples of Acceptable Documents

- ✓ Indiana Driver's License or ID card with current address=DL
- ✓ Current Utility Bill=UB

Paycheck=PY

✓ Bank Statement=BY

Government Document=GD

- √ Government Check=GV
- ✓ IF VOTER HAS NO DOCUMENTATION AND/OR SIGNS POLL LIST, VOTER MUST VOTE PROVISIONAL BALLOT

### AUDIT YOUR NUMBERS

### **THIS IS MANDATORY**

Using the PRE 16 form to audit your precinct Note: discrepancies throughout the day, all discrepancies should be noted on the pre-16.

Check the number of check-ins on the Poll pad, then ask the judge how many people have voted on the machines. Add the machine numbers together to see if they match the Poll Pad check-ins.

Write it down on the PRE-16 form. If they don't match, you'll need to find out why. Maybe you had someone leave without voting or someone voted Provisional. If so, please write why the numbers didn't match.

## PRE-16 PART 1



#### INSPECTOR AND JUDGE'S REPORT OF TOTAL NUMBER OF VOTES CAST ON ELECTRONIC VOTING SYSTEMS IN PRECINCT / VOTE CENTER AND NUMBER OF VOTERS WHO RECEIVED BALLOT AT PRECINCT / VOTE CENTER AS INDICATED BY SIGNING POLL LIST OR EPOLLBOOK

State Form 56529 (R2 / 5-23) Indiana Election Division (IC 3-12-3.5-5(d))

INSTRUCTIONS: This form is used in a precinct / vote center that uses an electronic voting system. After the polls close, each electronic voting system in a precinct / vote center has been secured, and the paper vote total printouts have been obtained, the inspector and the judge of the opposite party shall record the number of votes cast on all electronic voting systems located within the precinct / vote center. Use the work sheet on the reverse side of this form.

(PRE-16)

The inspector and judge shall also record the number of voters who have received a regular ballot by signing in at the polls, according to the paper poll list or ePollbook for the precional / vote center and shall determine if there is a difference between the two numbers. Voters receiving a provisional ballot should not be included in this total.

If there is a difference between the total number of votes cast on the electronic voting system and the number of individuals who signed the poll list, then the inspector and judge shall use this form to report the discrepancy to the county election board, including any reasons for the discrepancy, if known. The inspector and judge shall return this form to the county election board with the certificates stating the total number of votes that each candidate received for each office and the votes on each public question.

### REPORT OF DISCREPANCY BETWEEN THE NUMBER OF VOTES CAST IN THE PRECINCT / VOTE CENTER AND THE NUMBER OF VOTERS WHO RECEIVED A BALLOT FOR THIS PRECINCT / VOTE CENTER, ACCORDING TO THE POLL LIST OR EPOLLBOOK

	t, if applicable:	Name of Polling Lo	ocation or Vote Center:			
To the	1	County Election Bo	pard:			
We, th	e undersigned, re	port the following as requi	ired by Indiana Code 3-12-3.5-8:			
1)	the inspector, or	ector or judge [or judges] of the opposite political party from county voter center plan to perform the duties of the cation or vote center named above.				
2)		Based on the vote total printouts for each electronic voting system used in the precinct / vote center, the total number of votes cast on all electronic voting systems is				
3)		ved a regular ballot for this	ook (ePollbook) for this precinct / vote center, the number of s precinct / vote center is Do not include provisional			
4)	The discrepancy	between the number in (2	2) and the number in (3) is			
EV	a <u>waa aa </u>					
3)	The reasons for t	this discrepancy, if known	, are set forth on the reverse of this form.			
			, are set forth on the reverse of this form; 20:			
SIGNE						
SIGNE	ED, THIS THE	DAY OF	, 20:			
Signatu Signatu	re of Judge of Oppositional Judges of	DAY OF				
SIGNE Signatu Signatu If addi and si	re of Judge of Oppositional Judges of	te Party the Opposite Political Peindividuals below:	Printed Name of Inspector  Printed Name of Judge of Opposite Party			

## PRE-16 PART 2

	Votes Cast on Elec	ctronic Voting System	Electronic or Paper Poll Lists – Voters Receiving Ballots*		
	Machine Number	Number of Voters	Precinct Name or ePB Number	Number of Voters	
1.					
2.					
3.					
4.					
5.					
6.					
7.					
8.					
9.					
10.					
11.					
12.					
13.					
14.					
15.					
Total					

Machine Number may be the precinct assigned to the voting system, may be an asset tag used by the county, or another tracking method. If using a paper poll list, the name may be the name of the precinct. If using an ePollbook, the name may be the precinct, asset tag number, or another tracking method used by the county. Please contact your county election board for more instruction.

\*Do not include provisional ballot voters who signed the poll list in this number!

#### **DISCREPANCIES OR PROBLEMS**

Please describe in detail any discrepancies or problems, such as the use emergency ballots, voting system and others specifying the voter's' individual precinct.

#### DOCUMENT THESE DISCREPANCIES OR PROBLEMS AS THEY OCCUR BELOW.

This form is mandatory.

### THE ONE WHO GOT AWAY

When a Voter leaves the booth without "casting" their ballot,
The Poll Workers must attempt to alert the Voter.
If unable to do so, or the Voter declines to return,
the Inspector and BOTH Judges must complete the process
by pressing the "CAST VOTE" button.

There is a new form in your Inspector booklet (**PRE-9**) that must be signed to document this occurrence by the Inspector and Judges.



### FOR E-POLL PAD ERRORS ONLY

An individual who knowingly makes a false statement by signing a poll list or by falsely indicating the individual's name, voter ID #, or residence address commits a Level 6 Felony as provided by IC3-14-2-11. VOTER'S POLL LIST: 2019 PRIMARY ELECTION LAKE COUNTY PRECINCT # DOB DL#/LAST 4 SSN REASON SIGNATURE OF VOTER ADDRESS OF VOTER NAME OF VOTER PARTY 5555 Northcote Ave 12/23/71 not in IPad Joel Rodriguez 2222

### THE ONE WHO HAD TO WAIT

### **LONG LINES**

There's another new form where the Inspector needs to write down how many voters were in line at: 6:00 a.m., 12:30 p.m. and 6:00 p.m.

It is Step 6 and it will be found in in your Inspector Booklet.

Make sure you fill it out!!

(PRE-1, INSPECTOR OATH BOOK), STEP 6

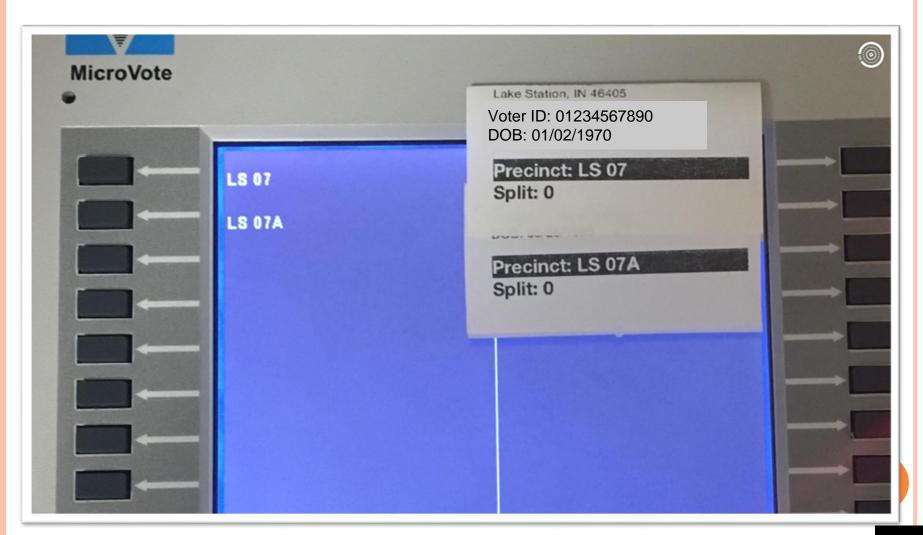
This is only the number of people who ARE in line at that time and NOT total votes processed.

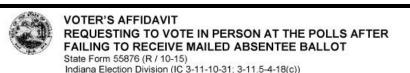


### SPLIT PRECINCTS

#### HERE IS A SAMPLE OF A SPLIT PRECINCT IN LAKE STATION

Note: There are split precincts in East Chicago, Gary, Lake Station, Lowell, and Merrillville





**INSTRUCTIONS:** A voter who requested that an absentee ballot be mailed to the voter, but has not received the absentee ballot by election day, may vote in person at the polls upon executing this affidavit.

STATE OF INDIANA	)
COUNTY OF	
TOWNSHIP OR WARD	) SS
PRECINCT	

If ballot was never received.

# VOTER'S AFFIDAVIT REQUESTING TO VOTE IN PERSON AT POLLS AFTER FAILING TO RECEIVE MAILED ABSENTEE BALLOT

- I, the undersigned, do solemnly swear all of the following:
- (1) I filed an application with the county election board (or county board of elections and registration) requesting that an absentee ballot be mailed to me for the election to be conducted today.
- (2) As of today, I have not received the absentee ballot requested in my application.
- (3) I request that I be permitted to vote in person at the polls in this election.

Signature of Voter

Printed Name of Voter

SUBSCRIBED AND SWORN TO BEFORE ME, THE DULY ACTING \_\_\_\_\_\_ (insert title of precinct election official or vote center official) OF THIS PRECINCT, ON THIS THE \_\_\_\_\_ DAY OF \_\_\_\_\_, 20\_\_\_.

Signature of Precinct Election Official (or Vote Center Official) Printed Name of Precinct Election Official (or Vote Center Official)

(PRE-5)

The Lake County Board of Elections and Registration 2293 North Main Street, A-205 Crown Point, IN 46307-1854

This envelope contains blank absent voter's ball	ot (ABS-8)
for the Primary General or Municipal	Special Election
A	
(Insert date of election)	-
and if not called for or denvered within a days, return	to seriuer.

POSTAGE STAMP HERE (AT LEAST FIRST CLASS MAIL)

© GCIU 1049-M

surrendered

## NOTE! ALL MATERIALS ENCLOSED IN THE ABS-8 MUST BE SURRENDERED

If they have the Physical Ballot, no Pre-5 is required. You will take the Ballot, allow the voter to vote and return Surrendered Ballot with election supplies.

## **Fail Safe Procedures**

#### What is a fail safe procedure?

- ✓ Fail safes are procedures in place to help resolve voter eligibility issues at the polls
- ✓ In Indiana, we try everything before issuing a provisional ballot
- ✓ No one is ever turned away from the polls without the ability to vote at least a Provisional Ballot

#### **Poll Worker should:**

- 1. Call the County Election Board for potential Certificate of Error or a Miscellaneous Error
  - ✓ If the voter's name is not on the POLL-PAD due to a county error, write information on the EPoll-Pad Errors sheet, which is on the very last page of the Forms Book
    - 2. EMERGENCY LIST OF VOTERS
      - 3. Use the VRG-4/12 Form
    - ✓ If the voter has moved outside of the precinct but in the same city or town

# WHEN A CHALLENGE SHOULD BE ISSUED

It is against the law...

- 1. For a person who is not eligible to vote in the precinct to attempt to cast a ballot.
- 2. For a precinct election official to knowingly fail to challenge an ineligible person.
- 3. For a precinct election official to challenge a voter that the official knows is eligible to vote.

#### WHO MAY CHALLENGE A VOTER?

- 1. Member of the Precinct Election Board
- 2. A poll clerk only based on questionable signature.
- 3. A challenger appointed by a political party/candidate with proper credentials.
- 4. What form to use? PRE-4

## Inspectors

- IF YOU USE ANY PROVISIONAL BALLOTS OR EMERGENCY BALLOTS (THE USE OF EMERGENCY BALLOTS REQUIRES PERMISSION! YOU MUST CALL 219-755-3795.)
- •YOU NEED TO SHOW THAT YOU USED THEM BY MARKING ENVELOPE #1 (WHITE ENV.)WHERE INDICATED

#### ENVELOPE NO. 1

#### DO NOT SEAL THIS ENVELOPE

TO THE INSPECTOR: Enclose in this Envelope, tally cards and tally tapes, start and vote cards. <u>Fill in</u> the spaces below and have the Precinct Election Board sign officially, and deliver to the Director of the Lake County Board of Elections and Registration with the other returns.

For complete step by step instructions on closing your voting machine refer to the Infinity Folder for your complete check-off list.

- \*Please verify the serial number on the machine and on the tally cards prior to tallying your machine.
- \*Use ONE tally card per voting machine.

#### THIS ENVELOPE CONTAINS

#### INFINITY TALLY MATERIALS

ZIP LOCK BAG CONTA	INING _	Tally Card	l(s) Only!				
Start CardVote	Card (s)(	Tuesday Zero Proof	f tape)Tally Tape (s)				
Lake County, Indiana							
I hereby certify that Emergency B	allots were used: _	Yes	No				
I hereby certify that Provisional Ballots were used:							
I hereby certify that all VOTING	MACHINES PRO	VIDED were used:	YesNo				
IF NO, I hereby certify the follow	ing VOTING MAC	HINES were not used	and the reason why:				
Machines/Reason:							
Attest:		Inspector	<del></del> .				
Clerk	Precinct Election Board	Judge					
Clerk		Judge					

## WHAT PROVISIONAL SUPPLIES GO TO THE PRECINCT?

- SEALED RED PROVISIONAL BAG
  - INSIDE BAG:
  - FORM BOOK
  - SECRECY ENVELOPES
  - BALLOT CARDS
  - OFFICIAL BALLOT
  - PRE-4 PRO-2 ENVELOPE

Only break the Seal if you intend to use a Provisional Ballot.



STATE OF INDIANA, COUNTY OF , the undersigned, believe that

Absentee Board Member Other than Challenger above)

#### CHALLENGE AFFIDAVIT OF A VOTER BY A CHALLENGER OR MEMBER OF THE PRECINCT ELECTION BOARD / AFFIDAVIT OF A CHALLENGED VOTER

(PRE-4)

Indiana Election Division (IC 3-11-8-21; 3-11-8-23.5; 3-11.5-4-13.5; 3-11.5-4-13.6)

is this an absentee ballot? Yes No

, now offering to vote, is not a legal voter in this precinct, for the following reason(s):

INSTRUCTIONS: After the challenger completes this side of the form, the challenged voter may complete the second page of this form. If the challenged voter does so, the challenged NOTE: THIS FORM MUST BE PRINTED DIRECTLY ON THE PRO-2 PROVISIONAL BALLOT SECURITY ENVELOPE.

Voter Eligibility - Fall Safe Procedures 1. This voter's name is not included on the poil list, and is NOT entitled to vote by using a "Fail Safe" procedure.
2. This voter's name is included on the poil list, but this voter does not currently reside in the precinct, and is NOT entitled to vote in this precinct by completing a VRG-4/12 form or

VRG-15 form, or other "Fail Safe" procedure.						
	Voter Ide	ntification				
<ol> <li>This voter was unable or declined to present</li> </ol>						
4. This voter is identified on the poli list as re	quired to present an additional document t	hat confirms the voter's identity a	nd current residence address, but has not done so.			
_	Voter Eligibility - Ge	eneral Requirements	—			
<ol> <li>This voter is not a U.S. citizen.</li> </ol>						
This voter will not be eighteen (15) years						
7. This voter's signature on the election day						
		does not match the signature on	the voter's absentee ballot application, electronic poli book.			
registration record maintained in the state 9. Other	ewide voter registration system.					
a. Colle	(Insert specific reas	on for challenging voter.)				
I obtained the information from						
	(insert name of person(s) su	pplying information for challenge.)				
I swear (or affirm) that the forecoing statements are in		R AFFIRMATION	latement on this affidavit is punishable under the penalties of perjury.			
Signature of challenger	Printed name	o or constraint of the state of	If serving as precinct officer:			
Signature of charefuger	Printed raine		☐ Inspector ☐ Judge ☐ Poll Clerk			
Precinct	Township or ward		City or town			
			,			
	AFFIRMATIO	N OF AFFIDAVIT				
STATE OF						
	)					
COUNTY OF	)					
I swear (or affirm) that the above challenge affiday	it of a voter was subscribed and swom to b	refore me this day of	, 20			
Signature of Official Administering Oath (Inspector, Judge	s, Poll Clerk, Sheriff, or	Printed Name and Title				
Absentee Board Member Other than Challenger above)						
	AEEIDAVIT OE A	CHALLENGED VOTER				
	AFFIDAVII OF A	CHALLENGED VOTER				
STATE OF INDIANA, COUNTY OF						
	GENERAL	INFORMATION				
I, the undersigned, state the following:						
that I am a citizen of the United States.						
2. that my date of birth is/						
		his election or I am qualified to vot	e in this precinct under IC 3-10-10, IC 3-10-11, or IC 3-10-12.			
that I am generally known by the name in white     that I have not related and will not use in any or						
that i have not voted and will not vote in any of     that my present residence address is	5. that I have not voted and will not vote in any other precinct in this election.					
That my present resource advises is [and it applicable, my residence advises thirty (30) days before this election was at:						
(and, if applicable, my residence address thi	irty (30) days before this election was at: _					
(and, if applicable, my residence address thi I moved to my residence address in this pre-	inty (30) days before this election was at:	/ (mm/dd/yy)	did present proof of identification or additional documentation			
(and, if applicable, my residence address thi I moved to my residence address in this pre-	inty (30) days before this election was at: cinct on the following date:	/ (mm/dd/yy)	did present proof of identification or additional documentation			
(and, if applicable, my residence address thi I moved to my residence address in this pre 7. that, if applicable, if I was challenged under bo	inty (30) days before this election was at:_ cinct on the following date:	/ (mm/dd/yy)	did present proof of identification or additional documentation			
(and, if applicable, my residence address thi I moved to my residence address in this pre- 7. that, if applicable, if I was challenged under be that compiled with IC 3-5-2-40.5 or IC 3-7-3.	inty (30) days before this election was at:		did present proof of identification or additional documentation			
(and, if applicable, my residence address thi I moved to my residence address in this pre- 7. that, if applicable, if I was challenged under be that compiled with IC 3-5-2-40.5 or IC 3-7-3.	inty (30) days before this election was at:					
(and, if applicable, my residence address the I moved to my residence address in this pre- 7. that, if applicable, if it was challenged under be that compiled with IC 3-5-2-40.5 or IC 3-7-3! I swear (or affirm) that the foregoing statements are the I swear (or affirm) that the foregoing statements are the I swear (or affirm) that the foregoing statements are the I swear (or affirm) that the foregoing statements are the I swear (or affirm) that the foregoing statements are the I swear (or affirm) that the foregoing statements are the I swear (or affirm) that the foregoing statements are the I swear (or affirm) that the foregoing statements are the I swear (or affirm) that the foregoing statements are the I swear (or affirm) that the foregoing statements are the I swear (or affirm) that the foregoing statements are the I swear (or affirm) that the foregoing statements are the I swear (or affirm) that the foregoing statements are the I swear (or affirm) that the foregoing statements are the I swear (or affirm) that the foregoing statements are the I swear (or affirm) that the foregoing statements are the I swear (or affirm) that the swear (or affir	inty (30) days before this election was at:					
(and, if applicable, my residence address the I moved to my residence address in this pre- 7. that, if applicable, if it was challenged under be that compiled with IC 3-5-2-40.5 or IC 3-7-3! I swear (or affirm) that the foregoing statements are the I swear (or affirm) that the foregoing statements are the I swear (or affirm) that the foregoing statements are the I swear (or affirm) that the foregoing statements are the I swear (or affirm) that the foregoing statements are the I swear (or affirm) that the foregoing statements are the I swear (or affirm) that the foregoing statements are the I swear (or affirm) that the foregoing statements are the I swear (or affirm) that the foregoing statements are the I swear (or affirm) that the foregoing statements are the I swear (or affirm) that the foregoing statements are the I swear (or affirm) that the foregoing statements are the I swear (or affirm) that the foregoing statements are the I swear (or affirm) that the foregoing statements are the I swear (or affirm) that the foregoing statements are the I swear (or affirm) that the foregoing statements are the I swear (or affirm) that the swear (or affir	inty (30) days before this election was at:					
(and, if applicable, my residence address hit indived to my residence address in this pre 7. that, if applicable, if I was challenged under the that compled with 10 3-52-40.5 or iC 3-7-3!  I seear (or affirm) that the foregoing statements are to Signature of challenged voter.	irty (30) days before this election was at:		talement on this affidavit is punishable under the penalties of perjury.			
(and, if applicable, my residence address hit indived to my residence address in this pre 7. that, if applicable, if I was challenged under the that compled with 10 3-52-40.5 or iC 3-7-3!  I seear (or affirm) that the foregoing statements are to Signature of challenged voter.	irty (30) days before this election was at: cinct on the following date:		talement on this affidavit is punishable under the penalties of perjury.			
(and, if applicable, my residence address the immoved for my residence address in this per 7. that, if applicable, if I was challenged under bright compiled with NO 3-5-2-40.8 or IC 3-7-3!  I swear (or affirm) that the foregoing statements are to Signature of challenged voter  Precinct	irly (30) days before this election was at: cinct on the following date:		talement on this affidavit is punishable under the penalties of perjury.			
(and, if applicable, my residence address hit inverted for my residence address in this pre 7, that, if applicable, if it was challenged under to that complete with 10.3-52-40.5 or iC.3-7-31 Issear (or affirm) that he toregoing statements are in Signature of challenged voter	irly (30) days before this election was at: cinct on the following date:		talement on this affidavit is punishable under the penalties of perjury.			
(and, if applicable, my residence address hit is moved to my residence address in this pre 7. had, if applicable, if I was challenged under be that complied with IC 3-5-2-40.5 or IC 3-7-3.  I swear (or altim) that the foregoing statements are in Signature of challenged voter  Precinct  STATE OF  COUNTY OF	itly (30) days before this election was at: cinct on the following date:	(mm/dd/yy) Challenger portion of this torm, I  OTER AFFIRMATION d understand that making a false si  Printed name  N OF AFFIDAVIT	interment on this affidavit is punishable under the penalties of perjury.  City or town			
(and, if applicable, my residence address this inverted for my residence address in this per 7, that, if applicable, if I was challenged under bithat complete with 10.3-5-2.40.5 or 10.3-7-3.1 Iswear (or affirm) that the foregoing statements are to Signature of challenged voter  Precinct  STATE OF	itly (30) days before this election was at: cinct on the following date:	(mm/dd/yy) Challenger portion of this torm, I  OTER AFFIRMATION d understand that making a false si  Printed name  N OF AFFIDAVIT	interment on this affidavit is punishable under the penalties of perjury.  City or town			
(and, I applicable, my residence address hit invoked my residence address in this pre 7. had, I applicable, if I was challenged under be that complied with IC 3-5-2-40.5 or IC 3-7-3. I swear (or affirm) had the foregoing statements are his Signature of challenged voter  Precinct  STATE OF  COUNTY OF	itly (30) days before this election was at: cinct on the following date:	(mm/dd/yy) Challenger portion of this torm, I  OTER AFFIRMATION d understand that making a false si  Printed name  N OF AFFIDAVIT	interment on this affidavit is punishable under the penalties of perjury.  City or town			


### PRE-4/PRO-2 **ENVELOPE**

1. PERSON **CHALLENGING COMPLETES TOP PORTION OF PRE-4** 

**(USUALLY INSPECTOR OR CLERK)** 

2. CHALLENGED **VOTER COMPLETES BOTTOM** 

## 4. It is Mandatory that both clerks <u>MUST</u> initial the back of the provision ballot card and secrecy envelope or vote will not count.



5. GIVE VOTER THE PROVISIONAL BALLOT CARD, OFFICIAL BALLOT, SECRECY ENVELOPE AND THE SECURITY ENVELOPE (PRO-2/PRE-4)

81

(PRO-2)



Invalid due to the following reason:

Dated (mm/dd/yy):

If invalid, this envelope may not be opened, and this ballot may not be counted.

#### PROVISIONAL BALLOT SECURITY ENVELOPE

Part of State Form 42132 (R14 / 3-22) Indiana Election Division (IC 3-11.7-1-6; 3-11.7-5-3; 3-11.5-4-13.5; 3-11.5-4-13.6)

#### TO THE VOTER

	READ CAREFU	ILLY AND FOLLOW IF	HE INSTRUCTIONS BEL	OW.
STATE OF INDIANA		}		
I, (Print your name and	l address below.)	_		
Name of Voter:				
Residence Address of	Voter (number and str	eet, city, state, and ZIP	code):	
Telephone number (op	tional): ()			
have cast the enclosed	provisional ballot at P	recinct Name:		
at the (select one)	☐ PRIMARY	GENERAL	MUNICIPAL	SPECIAL ELECTION
		to be held o	n:	
<u></u>		(Insert date (mm/dd/yy,	of election.)	
ure of voter				ed (mm/dd/yy)
	co	DUNTY ELECTION BO	ARD FINDINGS	
NOTE: Absentee vot voter's response to th		aveling board do not co	mplete PRO-2 because ti	he application serves as the
The enclosed provision	onal ballot is determine	ed to be:		
☐ Valid				

TO THE PROVISIONAL BALLOT COUNTERS: After the ballot has been found valid by the county election board, open this envelope carefully. Do not deface or destroy the affidavit or the envelope. Take out the ballot enclosed for processing. If the ballot does not contain the initials of the poll clerks, the ballot shall, without being unfolded to disclose how the ballot is marked, be endorsed with the word "Rejected" and enclosed in State Form PRO-7 envelope.

County Election Board

### **6.VOTER MARKS** BALLOT IN SECRET **AND SEALS BALLOT IN** PRO-2/PRE-4 **ENVELOPE**

7. THE VOTER **COMPLETES PRO-2** SIDE OF ENVELOPE.

8.INSPECTOR GIVES **VOTER PRO-9, WHICH CONTAINS COUNTY CONTACT INFORMATION** AND EXPLAINS PROVISIONAL BALLOT **FOLLOW-UP INFO.** 

### PRIOR TO VOTING

### **VRG 4/12 FORM**

IF VOTER INFORMS THE CLERK THAT THEY HAVE MOVED, the voter then must complete a VRG 4/12. The voter can vote one last time in their old precinct.

(VRG 4/12)

#### AFFIDAVIT OF REQUEST TO UPDATE VOTER REGISTRATION AT THE TIME OF REQUESTING A BALLOT State Form 28186 (R167-8-23) STATE OF THE PROPERTY OF T

1	INDIANA ELE	CTION DIVISION	(IC 3-7-39-7; 3-7	-98-5; 3-16	F1-24; 3-1U-1	1-6; 3-10	-12-3.4)			
	all a sell	SE THAN	Mary S	INSTR	UCTIONS	B S	STATE OF		FF93	A STATE OF
		this form should be				LAK	144		Vaphone nu	
which includes	an Flaction Day need	vote using this form in incl election officer, or absentee voter board	hefore Election Day	an absenter then record t	veter board man ne voter's affirmat	niber. Allen fion and init	vatively, if Box 2, 3,	4 or 5 apply	v. the voter	rized to edminister oaths, is permitted to make an er to sign.
CONTRACTOR AND ADDRESS	A THE PARTY	entre la l	Water Street		FFIRMATION		Marshall P	-	Name and	The second second
Board of	LAKE	is form, a voter mu County: I, th not as indicated abo	e undersigned, affi	rm that the	information on	this affida	ty Election Board, vit is true and con	, Precinct i npiete, to t	Election Be he best of	oard, or Absentee Voter my knowledge.
BOX 1 on the	: I changed my n	esidence from one	e (1) precinct to a	nother wit	hin Indiana le ; OR	ss than 3	0 days before t	he primar	y/general	l/special election held
primary	y/general/special	election held on ti	ne	day of			, 20	;0	OR	district before the
☐ BOX 3	t In a county usin	g an electronic p	oil book, I change	ed my resi	dence from or	e (1) add	iress to another	address	within the	e same precinct; OR
☐ BOX 4	: In a county usin	g an electronic po	il book, I change	d my nam	e and desire t	o update	my voter regist	ration rec	ord; OR	
	: I still reside at th	e address indicat								ved from my
S. Starce	VOTE	R'S NAME, DAT	E OF BIRTH, VO	TER IDE	TIFICATION	NUMBE	R AND TELEP	HONE N	JMBER	Tour assistant
Last Name			F	Trot Nume			Middle Nar	те		Precinct
Date of Birth (	mmiddlyy)	Voter Identification	Number					Tel	ephone Nu	mber (optional)
		(Indiana issued disver- provide kts! 4 digits of	s license number, OR st social security number,	ale identificatio DR state NON	on number; ÖR if vo E if volar does not j	ier does not ocssess any	possess driver's licent of these documents)	n. (	)	
Are you a di	izen of the United Stat	es of America?	Yes No		Will you be at it	est eighter	en (18) years of age	on or befor	re election o	day? Yes No
VOTE	R'S PREVIOUS	NAME (If voter's	name has chan	ged, com	plete this sec	tion witi	the voter's n	ime befo	re the vo	vter changed it.)
Last Name				First Name		-50000000	z. 102.57 20.00 000	ME	ddle Name	in the second se
1000		VOTER'S PRE	VIOUS RESIDE	NCE ADD	RESS (II vote			3 above)		
Street Address	5		City / Town			State ZIP Code IN			County	
		VOTER'S CUF	RENT RESIDE	ICE ADD	RESS (II vote	r checke	d BOX 1, 2, or	3 above)	and the same of	
Address instru	uctions: If restding in a Instuded, Example: *	olty or town, write the 100 Maple Street, Apt.	street address and a 12. Anutown, IV or	ny eperimen R.R. 5. Bax	t or room rumbar 12 (Herdscrabble	Road and	ting in a city or town County Road 100 A	n, write the i forth). Anyti	mening add own, IN."	ress and the nearest streets
Street Address	\$		City / Town		Series (	State	ZIP Code		County	
Drive Kor	Mary State	VOTER'S	URRENT MAIL	NG ADDR	ESS (If differ			fress)	Commercial	Walter Brown
Street Address	5		City / Town			State	ZIP Code		County	
propriet in the	same on intel as soo	ng that my registration or as the update is per or IC 3-7-43-4. I unde	mitted. If I have chan	and resident	e from one count	y to enothe	r county in Indiana.	I request th	set my regis	yed residence to another dration in the county where
cliq	rk of the circuit or	bed and swoms to ourt, member of a l poll clarks wilkess!	board of voter reg	jistration, g	recinct election	in officer.	or absentee vol	res a not ter board	ary public member.	, judgo,
Sub	scribed and su	vorn to before	me this		day of				. 20	
										e amalese alterior afficer
	sion expires (mmtes		County of R			_	prox required d abs	entre poert	Title	r precinct election officer)
Signature of	Person Administer	ing Cath		Printe	d Name				1108	

## **Certificates of Error.**

(C OF E)

## **ERROR BY COUNTY**

If the voter's name is not on the Poll Pad (IPad) or the Registered Voter List, call the County Election Board at 219-755-3795

VOTER'S POLL LIST:

2024 GENERAL ELECTION

Lake County Precinct

Certificate of Error or Provisional Ballot

Name of Voter Signature of Voter Address of Voter DOB Voter ID number Voter ID number Type Information





EMERGENCY BALLOTS ARE ONLY USED FOR COMPLETE AND TOTAL MACHINE FAILURE, NOT BECAUSE OF LONG LINES.

CALL OFFICE FOR AUTHORIZATION TO USE EMERGENCY BALLOTS, AUTHORIZATION NUMBER MUST BE WRITTEN ON ENVELOPE #8.

## CLOSING THE POLLS



## POLL CLOSING REMINDERS

## REMEMBER, ANY VOTER IN LINE AT 6:00 P.M. SHALL BE ALLOWED TO VOTE.

#### **ONCE EVERYONE HAS VOTED AND LEFT THE POLLS:**

Follow the checklist in the Election Day Handbook.

#### **IMPORTANT REMINDERS:**

Machines must be tallied.

No precincts can tally machines until all voters have left the building. Be sure

to tally each machine separately, using a new red tally card for each machine.

All machines must be taken apart and put back in their cases.

All ADA signs and equipment are to be placed by the machine. DO NOT BRING ADA

OR MACHINES TO THE DROP OFF SITES UNLESS SPECIFICALLY INSTRUCTED


Polling places must be returned to their original setup.

The Inspector must return all election supplies to the drop off sites with Judge of the opposite party.

# YOU WILL NEED A SEPARATE RED TALLY CARD AND ENVELOPE FOR EVERY VOTING MACHINE YOU HAVE IN YOUR PRECINCT



LABELED WITH INDIVIDUAL MACHINE NUMBER



LABELED WITH ALL MACHINE NUMBERS
FOR YOUR PRECINCT




## REMEMBER



Set the <u>numbered red tally</u> card that correspond to each <u>numbered voting machine</u> to avoid using the same card twice.

#### TALLY TAPES



PRINT 3 TALLY TAPES
ONE TALLY TO RETURN WITH
EQUIPMENT
ONE TALLY FOR EACH PARTY
(DEMOCRAT AND REPUBLICAN)

INSPECTOR AND BOTH JUDGES SIGN

## DROP OFF SITES

### Gov't Complex A-2<sup>nd</sup> Fl.,

Saint John – Hobart – Lake Station – Winfield – Tri-Creek Crown Point – Schererville – Merrillville – Cedar Lake Eagle Creek - West Creek

## Gary Airport-West Entrance (B Coleman Aviation) Gary – East Chicago - Whiting

### Wicker Park (SOCIAL CENTER)

Hammond – Highland – Dyer – Munster-Griffith

## DROP OFF SITES

<u>Inspectors please have these items ready for drop off:</u>

- 1.Envelope #1 with Zero Proof tape, Start card, Vote cards& tally tapes inside. Also, insert Zip lock bag containingthe Red Machine Tally cards only
- 2. POLL PAD AND JETPACK/CRADLEPOINT IN THEIR BOXES THE WAY YOU RECEIVED THEM
- 3. STATEMENT OF EXPENSE
- 4. Emergency Ballot Envelope #8 if used
- 5. Red Provisional Bag

## FOR THE DROP OFF SITES, PLEASE HAVE THE FOLLOWING READY:

STATION #1 - IPAD (POWER ON), CHARGER, AND RED TALLY CARDS (IN ZIPLOC BAG)

STATION #2 - HOT SPOT, WHITE ENVELOPE, AND BLACK BAG

STATION #3 - SIGN PAPERWORK - INSPECTOR/REPUBLICAN JUDGE (BRING A PEN)

STATION #4 - AUDITOR'S OFFICE/PAY CLAIMS/CERTIFICATION OF TRAINING

#### I do solemnly swear or affirm:

- 1. I will support the Constitution of the United States and the Constitution of the State of Indiana
- 2. I will faithfully and impartially discharge the duties of inspector, judge or poll clerk of this precinct under the law.
- 3. I will not knowingly permit any person to vote who is not qualified and will not knowingly refuse the vote of any qualified voter or cause any delay to any person offering to vote other than is necessary to procure satisfactory information of the qualification of that person as a voter.
- 4. I am now a bona fide resident of the county in which the precinct in which I am to act as a member of the election board is situated and, if required by law, am a qualified voter of that county.
- 5. I will not disclose or communicate to any person how any voter has voted at this election or how any ballot has been folded or marked.
- 6. I am able to read, write, and speak the English language.
- 7. I have no property bet or wagered on the result of this election.
- 8. I am not a candidate to be voted for at this election in this precinct, except as an unopposed candidate for a political party office.
- 9. If I am serving as an inspector, I am not the chairman or treasurer of the committee of a candidate whose name appears on the ballot.
- 10. I am not related to any person to be voted for at this election in this precinct as the spouse, parent, father-in-law, mother-in-law, child, son-in-law, daughter-in-law, grandparent, grandchild, brother, sister, brother-in-law, sister-in-law, uncle, aunt, nephew, or niece that person, unless that person is an unopposed candidate.
- 11. I was trained as require BY 1C 3-6-6-40.



Thank you for serving as a Poll Worker



## WE CAN HELP!

LAKE COUNTY BOARD OF ELECTIONS AND REGISTRATION 2293 N MAIN STREET CROWN POINT, IN 46307 219-755-3795 & 219-755-3796